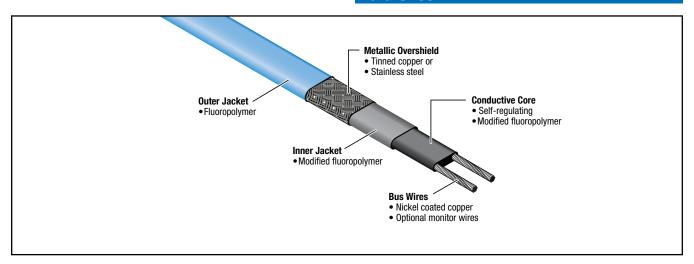


2300 SeriesSelf-Regulating Heating Cable

Data Sheet



Description

The Dekoron [®] 2300 series of self-regulating heating cables distributed by Heat-Line are designed to supply a specified amount of heat at any point along their length in direct response to local temperature variations. These cables can maintain temperatures up to 250°F (120°C) and will withstand 150 psig saturated steam purging and intermittent temperature excursions to 366°F (185°C).

Dekoron 2300 series cables can be cut to length and terminated in the field, and will not overheat or burnout when overlapped.

Applications

The industrial grade 2300 cables provide freeze protection and process temperature maintenance for fluid transport and storage systems requiring high levels of heat output or exposure to elevated temperatures.

The bus wires, jackets and metallic braids can be configured for both ordinary (non-classified) locations and hazardous (classified), including areas where exposure to corrosive or organic materials is possible.

Accessories

Heat-Line carries a full line of approved Dekoron accessories, including power connection kits, terminations, splices, end seals, and controls.

Performance Ratings

Output wattage 5, 10, 15 w/ft @ 50° F (10° C) Supply voltages 110 - 120 Vac or 208 - 277 Vac

Continuous maintenance temp. 250°F (120°C) max Intermittent exposure temp. 366°F (185°C) max

T Rating* T-3

Braid resistance

Tinned copper $0.003 \Omega/\text{ft}$ Stainless steel $0.125 \Omega/\text{ft}$

Approvals / Certifications



Ordinary locations STD-130-03-G,-W,-S

Hazardous locations

Class I, Div 1*/ 2, Groups A, B, C, D Class II, Div 1*/ 2, Groups E, F, G Class III, Div 1* and 2



Ordinary locations Hazardous locations

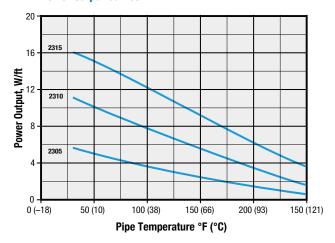
Class I, Div 1*/2, Groups B, C, D Class II, Div 2, Groups F, G Class III. Div 2



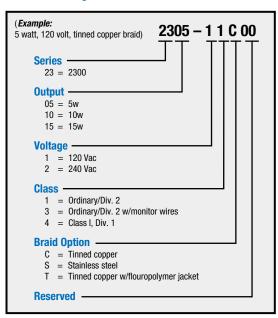
*Contact Heat-Line representative for information on Division 1 hazardous location systems.

^{*}T-Rating per the 1999 NEC, Tables 500-5(d) and verified by FM and CSA.

Power Output Curves



Product Ordering Information



120 Volt Breaker Sizing vs. Max Circuit Length (ft)

		15A	20A	30A
50°F	(10°C)	150	200	240
0°F	(-17°C)	135	180	220
–40°F	(-40°C)	130	170	210
50°F	(10°C)	90	120	180
0°F	(-17°C)	85	110	165
–20°F	(-29°C)	80	105	160
50°F	(10°C)	70	90	130
0°F	(-17°C)	65	85	125
–20°F	(-29°C)	60	80	120
	0°F -40°F 50°F 0°F -20°F 50°F 0°F	0°F (-17°C) -40°F (-40°C) 50°F (10°C) 0°F (-17°C) -20°F (-29°C) 50°F (10°C) 0°F (-17°C)	50°F (10°C) 150 0°F (-17°C) 135 -40°F (-40°C) 130 50°F (10°C) 90 0°F (-17°C) 85 -20°F (-29°C) 80 50°F (10°C) 70 0°F (-17°C) 65	50°F (10°C) 150 200 0°F (-17°C) 135 180 -40°F (-40°C) 130 170 50°F (10°C) 90 120 0°F (-17°C) 85 110 -20°F (-29°C) 80 105 50°F (10°C) 70 90 0°F (-17°C) 65 85

240 Volt Breaker Sizing vs. Max Circuit Length (ft)

			15A	20A	30A
2305-2 If started at:	50°F	(10°C)	250	330	480
	0°F	(-17°C)	230	305	440
	–20°F	(-29°C)	220	295	420
2310-2 If started at:	50°F	(10°C)	140	190	280
	0°F	(-17°C)	130	175	260
	–20°F	(-29°C)	125	170	250
2315-2 If started at:	50°F	(10°C)	100	135	200
	0°F	(-17°C)	95	125	185
	-20°F	(-29°C)	90	120	180

Note: Recommended circuit breakers to minimize the effect of transit start-up currents. Westinghouse: Types BA, EB, EHB, FB, HFB. General Electric: E100 Type TEB, E150, Types TED, THED. Square D: Types EH, FAIF. The National Electric Code requires ground fault protection of equipment for each branch circuit supplying electrical heating cables or devices. The Canadian Electrical Code and National Electric Code requires ground fault protection of equipment for each branch circuit supplying electrical heating cables or devices.

Power Adjustment Factor

Part No.	208 Volts	277 Volts
2305-2	0.78	1.25
2310-2	0.86	1.16
2315-2	0.92	1.09

Heat-Line is a trademark of Heat-Line Corporation. All other trademarks are the property of their respective owners.

Heat-Line Freeze Protection Systems

1095 Green Lake Road Algonquin Highlands, ON, Canada KOM 1J1

Tel: 1-705-754-4545 1-800-584-4944 Fax: 1-705-754-4567 info@heatline.com www.heatline.com Important: All information, including illustrations, is believed to be reliable. Users, however, should independently evaluate the suitability of each product for their particular application. Heat-Line a Division of Christopher MacLean Ltd. makes no warranties as to the accuracy or completeness of the information, and disclaims any liability regarding its use. Heat-Line's only obligations are those in the Heat-Line Standard Terms and Conditions of Sale for this product, and in no case will Heat-Line be liable for any incidental, indirect, or consequential damages arising from the sale, resale, use, or misuse of the product. Specifications are subject to change without notice. Heat-Line reserves the right to make changes - without notification to Buyer - to processing or materials that do not affect compliance with any applicable specification. All heating cable products and or accessories presented in this document are distributed through Heat-Line a division of Christopher MacLean Limited in accordance with Heat Trace Products, LLC, the manufacturer.